



GWM - GO WITH MORE

Known gobally for our exceptional vehicles, GWM is guided by this corporate philosophy: 'Improving little by little, every day'. Our approach includes establishing top-tier research and development systems that foster constant innovation, and adhering to the 'excessive investment' principle that propels us to industry leadership.

We take pride in crafting vehicles that merge the finest components, advanced technology and topnotch safety features from around the globe, producing elegant SUVs for those who enjoy both off-road adventures and urban luxury. Our TANK series, a premium off-road SUV line, has gained worldwide acclaim for its blend of comfort and rugged capability. This success stems from our passion, determination and unwavering commitment to meeting the needs of our customers.


OFF-ROAD ELEGANCE

This impressive 7-seater SUV radiates power and grandeur even on the most rugged terrain.

But don't be misled by its luxurious beauty – the TANK 500 delivers extraordinary power when required, seamlessly combining top-end luxury with off-road prowess.



BOLDLY STYLISH EXTERIOR







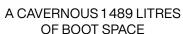
Every detail of this lavishly appointed SUV has been carefully designed with your comfort in mind. The exterior boasts a striking chromed Front Grille, grand 20 inch Alloy Wheels and Automatic Side Steps which make entry and exit a luxurious pleasure.

Images are for illustrative purposes only.











EXPANSIVE PANORAMIC SUNROOF



HEATED, ECO-LEATHER STEERING WHEEL

LUXURIOUS INTERIOR

Once inside, you're greeted by plush, Heated and Ventilated Nappa Leather Accented Seats, with 8-Point Massage Feature and adjustable to your preferred driving position. You can also soak up the outdoor ambience on every journey, with a Panoramic Sunroof that will reignite your passion for driving.

The TANK 500's direct injection, 2.0-litre turbocharged, fourcylinder petrol-electric engine delivers an impressive 255 kW of power and 648 Nm of torque, allowing this powerful SUV to tow up to 2.5 tonnes.

Not surprising then, despite its sturdy 2 605 kg weight, that the TANK 500 still manages to accelerate from 0-100 km/h in just 8.3 seconds! Plus, an advanced 9-speed automatic, hybrid gearbox, combined with 11 all-terrain driving modes including – Sports, Snow, Sand, Rock and Expert – ensure that the TANK 500 conquers just about any terrain you can throw at it.

ALL THE POWER YOU NEED

Years of intensive innovation have resulted in GWM's independently designed Dedicated Hybrid Technology (DHT), providing a higherficiency, high-performance hybrid solution and making the TANK 500 a master of both power and versatility.



255 kW power 648 Nm torque

via a direct injection, 2.0 litre turbo, four-cylinder petrol electric engine.















The TANK 500 is the ultimate expression of GWM's dedication to excellence, blending top-tier interior finishes with state-of-the-art technology.

Immerse yourself in seamless infotainment with the crystal-clear, 14.6-inch, LED colour touchscreen, complemented by the exquisite sound quality of an Infinity® 12-speaker system.

NEXT-GEN TECHNOLOGY

Cutting-edge Head-Up Display projects vehicle data, speed, warning signals and navigation directions onto your windshield, for an enhanced and safer driving experience.



UNCOMPROMISING SAFETY STANDARDS

This grand and opulent SUV also offers unparalleled safety. The TANK 500, with its top-tier, 5-star ANCAP rating, is outfitted with an impressive array of active and passive safety systems to ensure maximum protection.

Intelligent Adaptive Cruise Control, Rear Collision Warning, Emergency Lane Keep Assist and Auto Intelligent Parking seamlessly integrate to provide peace of mind, reflecting GWM's commitment to safeguarding you and those around you.







360° AWARENESS

50 M TANK

In the TANK 500, you're always aware of what's ahead, behind and beside you. Featuring a 360-Degree Camera, Auto Emergency Braking and Lane Departure Warning, the vehicle's smart active and passive safety technologies ensure you're aware of your surroundings at all times.



ENERGISED BY INNOVATION

Central to our electrification strategy is GWM's Dedicated Hybrid Technology (DHT). Each petrol-electric hybrid engine is highly integrated and features a robust lithium-ion battery, enhancing performance and efficiency and reducing noise. Ideal for both city commutes and rough terrain, the multi-mode hybrid transmission offers fuel-efficient, smooth responsive starts and excellent acceleration, achieving 0-100 km/h in 8.3 seconds.







COLOUR

Make your choice from a palette of exquisite colour options – and get ready for the envy!

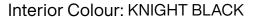
Exterior Colours:



















POWER	MODEL	TANK 500 2.0T 9HAT 4X4 ULTRA LUXURY
	POWER	255 kW
COMBINED FUEL ECONOMY 8.5 L/100 km COMBINED OF BIRSIONS 1999 y/km TRANSHISSION 2.0 1994 ACITY DINENSIONS 3.0 1904 MILE DINENSIONS 507mm Length \$ 07mm Width 1 1934 mm Hindenblaste 28 mm WIRTHAM GROUND CLEARANCE 28 mm EXTERIOR CALOURS EXTERIOR CALOURS Koright Black - Princess White - Majesty Silver - Miscale Sand Tyres - Miscale Sand Tyres - WEELS AND TYRES - Suspension: Double Wishbone Independent - Foot Suspension: Double Wishbone Independent - Foot Suspension: Double Wishbone Independent - Reer Suspension: Double Wishbone Independent - Reer Suspension: Double Wishbone Independent - Foot assis Protection Guard - Intelligent Electronically Controlled Differential Lock - Foot and Rear Asia Electronically Controlled Differential Lock - </td <td>TORQUE</td> <td>648 Nm</td>	TORQUE	648 Nm
199 g/km	0-100 km/h	8.3 seconds
RAMINISSION 2.01-99IAT (HEV) 2.5 tones (Bradel) 10	COMBINED FUEL ECONOMY	8.5 L/100 km
TOWING CAPACITY	COMBINED CO ₂ EMISSIONS	199 g/km
Name 1994 mm 1994 mm 1994 mm 1995 mm	TRANSMISSION	2.0T+9HAT (HEV)
Company Comp	TOWING CAPACITY	2.5 Tonnes (Braked)
Worth Height Height Wheelbase MINITAUM GROUND CLEARANCE 1 1934 mm 1905 mm 2 855		
Height Wheelbase 1 1905 mm 2850 mm MINIMUM GROUND CLEARANCE 224 mm EXTERIOR COLOURS Kright Black • Princess White • Crown Gold • Majesty Silver • Majesty Silver Not Gould • Kright Black • WHEELS AND TYRES • 8.5 yr 20° Rim • 2.55 y 80 R 20 • 4 ¼ 4 OFF-ROAD FEATURES • Front Suspension: Double Wishbone Independent • Rear Suspension: Multi-Link • Chassis Protection Guard • Chassis Protection Guard • Rear Axle Electronically Controlled Differential Locks • Front and Rear Axle Electronically Controlled Differential Locks • Tank Turn • ORRIVINO MODE • Crawl Control • Multi-Ierrain Feedback System MTS and Intelligent All-Terrain Mode • Driving Mode Selection: (Standard, Sport, ECO, Snow, Mud, Sand, Rock, Auto All-Terrain, Expert, 4H and 4L) • <tr< td=""><td>Length</td><td></td></tr<>	Length	
MINIMUM GROUND CLEARANCE		
Knight Black Princes White Coron Gold Coron Co		
Knight Black Princess White Crown Gold Agiesty Silver INTERIOR COLOUR Knight Black WHEELS AND TYRES 8.5J*20" Rim 265 FOR 20 4X 4 OFF-ROAD FEATURES Front Suspension: Double Wishbone Independent Rear Suspension: Double Wishbone Independent Rear Suspension: Multi-Link Chassis Protection Guard Intelligent Electronically Controlled AWD / Two-Speed and Mechanical Lock Rear Akle Electronically Controlled Differential Locks Front and Rear Akle Electronically Controlled Differential Lock Front Suspension: Outper Outp	MINIMUM GROUND CLEARANCE	224 mm
Princess White Crown Gold Agjesty Silver INTERIOR COLOUR Knight Black WHEELS AND TYRES SUFY BINE SUFF BINE SUFY BINE SUFF BINE SUFY BINE	EXTERIOR COLOURS	
Crown Gold Majesty Silver INTERIOR COLOUR Knight Black *** *** ** ** ** ** ** ** ** ** ** *	Knight Black	•
Majesty Silver INTERIOR COLOUR Knight Black WHEELS AND TYRES 8.5J*20** Rim 265 / 50 R 20 4X OFF-ROAD FEATURES Front Suspension: Dublie Wishbone Independent Rear Suspension: Multi-Link Chassis Protection Guard Intelligent Electronically Controlled AWD / Two-Speed and Mechanical Lock Rear Axle Electronically Controlled Differential Locks Front and Rear Axle Electronically Controlled Differential Locks Front and Rear Axle Electronically Controlled Differential Locks Front and Rear Axle Electronically Controlled Differential Locks Front and Rear Axle Electronically Controlled Differential Locks Front and Rear Axle Electronically Controlled Differential Lock Front and Rear Axle Electronically Controlled Differential Lock Transparent Chassis View DRIVING MODE Crawl Control Multi-Terrain Feedback System MTS and Intelligent All-Terrain Mode Driving Mode Selection: (Standard, Sport, ECO, Snow, Mud, Sand, Rock, Auto All-Terrain, Expert, 4H and 4L) Smart Start and Stop •	Princess White	•
INTERIOR COLOUR Knight Black WHEELS AND TYRES 8.5J*20" Rim 265/50 R 20 4X4 OFF-ROAD FEATURES Front Suspension: Double Wishbone Independent Rear Suspension: Bouble Wishbone Independent Rear Suspension: Multi-Link Chassis Protection Guard Intelligent Electronically Controlled Jifferential Lock Rear Axle Electronically Controlled Differential Lock Front and Rear Axle Electronically Controlled Differential Lock Front may be a control to the differential Lock BRIVING MODE Crawl Control Multi-Terrain Feedback System MTS and Intelligent All-Terrain Mode Driving Mode Selection: [Standard, Sport, ECO, Snow, Mud, Sand, Rock, Auto All-Terrain, Expert, 4H and 4L) Smart Start and Stop Briving Mode Selection: [Standard, Sport, ECO, Snow, Mud, Sand, Rock, Auto All-Terrain, Expert, 4H and 4L) Smart Start and Stop Briving Mode Selection: [Standard, Sport, ECO, Snow, Mud, Sand, Rock, Auto All-Terrain, Expert, 4H and 4L) Smart Start and Stop	Crown Gold	•
Knight Black WHEELS AND TYRES 8.5J*20" Rim 265 / 50 R 20 4X 4OFF-ROAD FEATURES Front Suspension: Double Wishbone Independent Rear Suspension: Multi-Link Chassis Protection Guard Intelligent Electronically Controlled 4WD / Two-Speed and Mechanical Lock Rear Axle Electronically Controlled Differential Locks Front and Rear Axle Electronically Controlled Differential Lock Tank Turn Transparent Chassis View DRIVING MODE Crawl Control Multi-Terrain Feedback System MTS and Intelligent All-Terrain Mode Driving Mode Selection: (Standard, Sport, ECO, Snow, Mud, Sand, Rock, Auto All-Terrain, Expert, 4H and 4L) Smart Start and Stop	Majesty Silver	•
### BELS AND TYRES 8.5 J* 20" Rim 265 / 50 R 20 ### AOFF-ROAD FEATURES Front Suspension: Double Wishbone Independent Rear Suspension: Multi-Link Chassis Protection Guard Intelligent Electronically Controlled 4WD / Two-Speed and Mechanical Lock Rear Axle Electronically Controlled Differential Locks Front and Rear Axle Electronically Controlled Differential Locks Front and Rear Axle Electronically Controlled Differential Lock Transparent Chassis View DRIVING MODE Crawl Control Multi-Ferrain Feedback System MTS and Intelligent All-Terrain Mode Driving Mode Selection: (Standard, Sport, ECO, Snow, Mud, Sand, Rock, Auto All-Terrain, Expert, 4H and 4L) Smart Start and Stop	INTERIOR COLOUR	
8.5J*20" Rim 265 / 50 R 20 4 X 4 OFF-ROAD FEATURES Front Suspension: Double Wishbone Independent Rear Suspension: Multi-Link Chassis Protection Guard Intelligent Electronically Controlled 4WD / Two-Speed and Mechanical Lock Rear Axle Electronically Controlled Differential Locks Front and Rear Axle Electronically Controlled Differential Lock Front and Rear Axle Electronically Controlled Differential Lock 1ank Turn 1ransparent Chassis View DRIVING MODE Crawl Control Multi-Terrain Feedback System MTS and Intelligent All-Terrain Mode Driving Mode Selection: [Standard, Sport, ECO, Snow, Mud, Sand, Rock, Auto All-Terrain, Expert, 4H and 4L) Smart Start and Stop	Knight Black	•
265 / 50 R 20 4X 4 0FF-ROAD FEATURES Front Suspension: Double Wishbone Independent Rear Suspension: Multi-Link Chassis Protection Guard Intelligent Electronically Controlled 4WD / Two-Speed and Mechanical Lock Rear Axle Electronically Controlled Differential Locks Front and Rear Axle Electronically Controlled Differential Lock Front and Rear Axle Electronically Controlled Differential Lock Tank Turn Transparent Chassis View DRIVING MODE Crawl Control Multi-Terrain Feedback System MTS and Intelligent All-Terrain Mode Driving Mode Selection: (Standard, Sport, ECO, Snow, Mud, Sand, Rock, Auto All-Terrain, Expert, 4H and 4L) Smart Start and Stop	WHEELS AND TYRES	
Front Suspension: Double Wishbone Independent Rear Suspension: Multi-Link Chassis Protection Guard Intelligent Electronically Controlled 4WD / Two-Speed and Mechanical Lock Rear Axle Electronically Controlled Differential Locks Front and Rear Axle Electronically Controlled Differential Lock Front and Rear Axle Electronically Controlled Differential Lock Tank Turn Transparent Chassis View DRIVING MODE Crawl Control Multi-Terrain Feedback System MTS and Intelligent All-Terrain Mode Driving Mode Selection: [Standard, Sport, ECO, Snow, Mud, Sand, Rock, Auto All-Terrain, Expert, 4H and 4L] Smart Start and Stop	8.5J*20" Rim	•
Front Suspension: Double Wishbone Independent Rear Suspension: Multi-Link Chassis Protection Guard Intelligent Electronically Controlled 4WD / Two-Speed and Mechanical Lock Rear Axle Electronically Controlled Differential Locks Front and Rear Axle Electronically Controlled Differential Lock Tank Turn Transparent Chassis View DRIVING MODE Crawl Control Multi-Terrain Feedback System MTS and Intelligent All-Terrain Mode Driving Mode Selection: (Standard, Sport, ECO, Snow, Mud, Sand, Rock, Auto All-Terrain, Expert, 4H and 4L) Smart Start and Stop •	265 / 50 R 20	•
Rear Suspension: Multi-Link Chassis Protection Guard Intelligent Electronically Controlled 4WD / Two-Speed and Mechanical Lock Rear Axle Electronically Controlled Differential Locks Front and Rear Axle Electronically Controlled Differential Lock Front and Rear Axle Electronically Controlled Differential Lock Tank Turn Transparent Chassis View DRIVING MODE Crawl Control Multi-Terrain Feedback System MTS and Intelligent All-Terrain Mode Driving Mode Selection: (Standard, Sport, ECO, Snow, Mud, Sand, Rock, Auto All-Terrain, Expert, 4H and 4L) Smart Start and Stop •	4 X 4 OFF-ROAD FEATURES	
Chassis Protection Guard Intelligent Electronically Controlled 4WD / Two-Speed and Mechanical Lock Rear Axle Electronically Controlled Differential Locks Front and Rear Axle Electronically Controlled Differential Lock Tank Turn Transparent Chassis View DRIVING MODE Crawl Control Multi-Terrain Feedback System MTS and Intelligent All-Terrain Mode Driving Mode Selection: [Standard, Sport, ECO, Snow, Mud, Sand, Rock, Auto All-Terrain, Expert, 4H and 4L] Smart Start and Stop •	Front Suspension: Double Wishbone Independent	•
Intelligent Electronically Controlled 4WD / Two-Speed and Mechanical Lock Rear Axle Electronically Controlled Differential Locks Front and Rear Axle Electronically Controlled Differential Lock Front and Rear Axle Electronically Controlled Differential Lock Enable Turn Transparent Chassis View DRIVING MODE Crawl Control Multi-Terrain Feedback System MTS and Intelligent All-Terrain Mode Driving Mode Selection: (Standard, Sport, ECO, Snow, Mud, Sand, Rock, Auto All-Terrain, Expert, 4H and 4L) Smart Start and Stop •	Rear Suspension: Multi-Link	•
Rear Axle Electronically Controlled Differential Locks Front and Rear Axle Electronically Controlled Differential Lock Tank Turn Transparent Chassis View DRIVING MODE Crawl Control Multi-Terrain Feedback System MTS and Intelligent All-Terrain Mode Driving Mode Selection: (Standard, Sport, ECO, Snow, Mud, Sand, Rock, Auto All-Terrain, Expert, 4H and 4L) Smart Start and Stop •	Chassis Protection Guard	•
Front and Rear Axle Electronically Controlled Differential Lock Tank Turn Transparent Chassis View DRIVING MODE Crawl Control Multi-Terrain Feedback System MTS and Intelligent All-Terrain Mode Driving Mode Selection: [Standard, Sport, ECO, Snow, Mud, Sand, Rock, Auto All-Terrain, Expert, 4H and 4L] Smart Start and Stop •	Intelligent Electronically Controlled 4WD / Two-Speed and Mechanical Lock	•
Tank Turn Transparent Chassis View DRIVING MODE Crawl Control Multi-Terrain Feedback System MTS and Intelligent All-Terrain Mode Driving Mode Selection: (Standard, Sport, ECO, Snow, Mud, Sand, Rock, Auto All-Terrain, Expert, 4H and 4L) Smart Start and Stop •	Rear Axle Electronically Controlled Differential Locks	•
Transparent Chassis View DRIVING MODE Crawl Control Multi-Terrain Feedback System MTS and Intelligent All-Terrain Mode Driving Mode Selection: [Standard, Sport, ECO, Snow, Mud, Sand, Rock, Auto All-Terrain, Expert, 4H and 4L] Smart Start and Stop •	Front and Rear Axle Electronically Controlled Differential Lock	•
DRIVING MODECrawl Control•Multi-Terrain Feedback System MTS and Intelligent All-Terrain Mode•Driving Mode Selection: (Standard, Sport, ECO, Snow, Mud, Sand, Rock, Auto All-Terrain, Expert, 4H and 4L)•Smart Start and Stop•	Tank Turn	•
Crawl Control Multi-Terrain Feedback System MTS and Intelligent All-Terrain Mode Driving Mode Selection: (Standard, Sport, ECO, Snow, Mud, Sand, Rock, Auto All-Terrain, Expert, 4H and 4L) Smart Start and Stop	Transparent Chassis View	•
Multi-Terrain Feedback System MTS and Intelligent All-Terrain Mode Driving Mode Selection: (Standard, Sport, ECO, Snow, Mud, Sand, Rock, Auto All-Terrain, Expert, 4H and 4L) Smart Start and Stop •	DRIVING MODE	
Driving Mode Selection: (Standard, Sport, ECO, Snow, Mud, Sand, Rock, Auto All-Terrain, Expert, 4H and 4L) Smart Start and Stop •	Crawl Control	•
Smart Start and Stop	Multi-Terrain Feedback System MTS and Intelligent All-Terrain Mode	•
·		•
Launch Control	Smart Start and Stop	•
	Launch Control	•

EXTERIOR Automotic Detroctable Cide Char	
Automatic Retractable Side Step	•
Rear Windshield Wiper	•
INTERIOR	
Second Row Passenger Window Manual Sunvisor	•
Eco-Leather Steering Wheel	•
Heated Steering Wheel	•
12.3" Instrument Cluster	•
220V Charging Port (400 W)	•
Front Row Wireless Charger	•
Central Console Retro Classic Clock	•
Active Noise Cancellation	•
Cabin Air Cleaning System	•
Triple Zone Automatic Conditioning (Front Seats Dual Zone and Rear Seats Single Zone Air Conditioning)	•
Air-Contitionining Fragrance (Boss Blend)	
WINDOWS AND MIRRORS	
Exterior Rearview Mirror: (Memory Assist / Electric Folding and Adjustment / Demist / Indicator / Ground Courtesy Light)	•
One-Touch Lifting Power Windows with Anti-Pinch and Automatic Closing	•
Rear Door and Front Windshield Soundproof Glass	•
Panoramic Sunroof	•
Electric Auto Dimming Interior Rearview Mirror	•
SEATS	
8-Way Electric Adjustable Driver's Seat with Memory Assist and Welcome Seat Function	•
4-Way Electric Adjustment Driver's Seat Lumbar Support	•
6-Way Electric Adjustable Passenger Seat	•
4-Way Adjustable Headrest	•
Heated Front Seats	•
Electric Folding 3rd row Seats: 50 / 50 Split	•
Front and 2nd Row Ventilated Seats	•
8-Point Massage Front Row Seats	•
NAPPA Leather Seat Trim	•
Second Row Seats Backrest Manual Adjustable	•
INFOTAINMENT	
14.6" Coloured Multi Touchscreen	•
12 Harman Infinity Brand Speakers (4 Tweeters, 4 Woofers, 2 Surround Speakers, 1 Centre Speaker and 1 Subwoofer)	•
CarPlay® & Android Auto	•

INTELLIGENT DRIVING ASSISTANCE	
Anti-Lock Braking System (ABS) Floateric Braker France Distribution (FDD)	
Electronic Brake-Force Distribution (EBD)	•
Traction Control System (TCS)	•
Roll Movement Intervention (RMI)	•
Electronic Stability Control (ESC)	•
Brake Assistant System (BAS)	•
Electric Parking Brake (EPB)	•
Tyre Pressure Monitor	•
Uphill and Downhill Assist	•
Fully Automatic Integrated Parking System	•
Driving and Parking 360° Panoramic View	•
Lane Departure Warning	•
Lane Keeping Assist	•
Lane Center Keeping Assist	•
Emergency Lane Keeping Assist	•
Smart Dodge	•
Parallel Lane Changing Assistance	•
Front Collision Warning	•
Rear Collision Warning	•
Forward Crossing Warning System	•
Forward Crossing Braking System	•
Automatic Emergency Braking	•
Pedestrian Safety Assist	•
Bicycle Safety Assistance	•
Head Up Display	•
Traffic Sign Recognition	•
Overspeed Alarm Function	•
Intelligent Speed Assist	•
Adaptive Cruise Control	•
Intelligent Cruise Assist	•
Traffic Jam Assist	•
Intelligent Turning	•
AEB Intersection Assist	•
TED III. CO SOCION ASSIST	

SAFETY FEATURES	
Front Dual Airbags	•
Front Side Airbag	•
Side Curtain Airbag	•
Front Centre Airbag	•
Front Seatbelt Pre-Tensioned with Force-Limiting and CLT Crash Locking Tongue	•
ISOFIX Childseats	•
Front, 2nd Row and 3rd Row Unfastened Seatbelts Reminder	•
Auto Collision Unlock	•
Door Open Warning	•
Emergency Signal System	•
Driver and Front Passenger Keyless Entry	•
Driver Fatigue Monitor	•
LIGHTING	
Cabin Ambient Light: Rhythm and Multi-Colour	•
Four Door Lamps	•
LED Turning Signal	•
LED Reverse Light	•
LED Rear Side Repeater Light	•
LED Front Side Repeater Light	•
LED Rear Fog Lamp	•
LED Brake Light	•
Automatic Headlight	•
LED High-Mounted Centre Stoplight	•
Follow-Me-Home Headlamps	•
Front Fog Lamps with Auto-Directional Steering and Cornering Function.	•
WARRANTY	
Warranty – 7 Years / 200 000 km	•
High Voltage Warranty – 8 Years / 150 000 km	•
Roadside Assistance – 7 Years / Unlimited km	•
Service Plan – 7 Years / 75 000 km	•
Service Intervals – 12 Months / 15 000 km	•



www.gwmtank.co.za